

# Talyrond<sup>®</sup> R-170 Raceway

Rapid, high precision measurement for the bearings industry



World's highest throughput roundness system...



# Talyrond<sup>®</sup> R-170 Raceway

High speed raceway measurement systems for the bearings industry

# The Talyrond<sup>®</sup> R-170 Raceway system has been designed specifically to address the extreme demands of high volume bearing production measurement.

Working closely with bearings manufacturers, Taylor Hobson has focussed on the key attributes that are most important for quality control including very high measurement throughput, robustness and ease of use.

The Talyrond<sup>®</sup> R-170 Raceway system also includes fully active anti-vibration and active levelling to ensure the best possible result even when measuring directly on the manufacturing shop floor.





# Speed - 3 parts/minute including set-up

The most important benefit these systems offer is speed. In precision industries as manufacturing volumes increase all too often the bottleneck is metrology. High measurement throughput systems ensure higher sampling rates are achieved while also supporting increased manufacturing volumes.

# Precision - ±15 nm spindle accuracy

Although many times faster than traditional benchtop roundness systems there is no loss of precision or accuracy. Full ISO compliant measurements can be taken with  $\pm 15$  nm accuracy and 6 nm gauge resolution.

# Robustness - suitable for 24/7 operation

All systems are designed for constant 24 hour, 7 days a week use in demanding shop floor environments; manufactured using only the most durable and hard wearing materials.

# Ease of use - touchscreen software

The X-sight touch screen software platform with intuitive navigation make the Talyrond<sup>®</sup> R-170 Raceway as easy to use as a SatNav or SmartPhone with everything you need at your fingertips.



X-sight touch screen software

# World's highest throughput roundness system...

- Increase manufacturing output
- Reduce part scrappage



- Ensure part traceability
- Improve 'right first time'

# What can it measure?

The Talyrond<sup>®</sup> R-170 Raceway system is designed specifically for bearing raceway measurements. It can measure both internal and external races down to a minimum size of 3 mm diameter and maximum of 50 mm.

# Patented gauge orientation


Using Taylor Hobson's patented gauge orientation with its robust locking mechanism changing orientation from roundness to flatness or internal to external only takes a few seconds.

# Accurate gauging

All systems incorporate Taylor Hobson's accurate and reliable Talymin gauge technology, delivering 6 nm resolution.

# Patented RapidCentre<sup>™</sup>

RapidCentre<sup>™</sup> avoids valuable cycle time being lost on manual part centring. On most parts precision results are achieved following a very simple and fast loading procedure. Now roundness measurements can be made in less than 30 seconds including part loading, centring, measurement, analysis and results display!



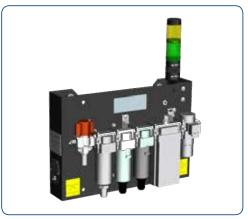


# Accessories and standards

A full range of accessories and standards are available to support the instrument. These include magnetic chuck, rapid centre fixture, glass hemisphere, calibration set, precision test cylinder, cresting standard, stylus kit, flick standard (20  $\mu$ m or 300  $\mu$ m) and replacement air filter modules.

# Spindle protection system

Air bearing spindles are extremely accurate and require clean and dry air to work effectively. The new spindle protection system adds another level of filtration, preventing poor air supplies from contaminating spindles with oil, water and debris. System features include; isolator switch, particle filters (5  $\mu$ m, 0.3  $\mu$ m and 0.01  $\mu$ m), dryer filter (Dew point -15°C), pressure switch and visual alarm.



# More than a measurement instrument...

...a new measurement concept

#### 6 50 UP Easy to use X-sight touch screen software ade Die LS Grd Developed in collaboration with key bearings, automotive and precision engineering companies Large colour display, easy viewing of results Touch screen operation means every feature at your fingertips Easy analysis setup with single button recall : 50 UP 0.04 0.05 Advanced analysis packages for Harmonics ROUNDNESS: 0.04 and thickness variation 0.04 2µm Custom applications NOUT: CONTRICT Digital Centring Levelling Assist (DCLA) -ECC ANGLE simple numeric readout and graphical target bar for centering and levelling parts Ð ? Θ Л Ð

0°

# Taylor Hobson's tried and tested Patented RapidCentre<sup>™</sup>

• Includes auto aligning sleeve for ease of maintenance

Θ

- Ergonomic centering units
- 3-ball location and orientation pin repeatable setup
- Custom configurable magnet layout

2

• Customised jaws configurations for a range of parts





# Vibration Isolation - Active AV120

- Fully active isolation in seconds
- Compensates vibration amplitudes of upto 500 μm/s
- Vibration isolating feet
- Granite base and steel structure (>250 kg)

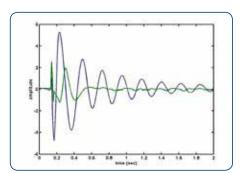
### Transmissibility

Transmission graph AV120, measured at a velocity of 100  $\mu$ m/s with a payload of 20 kg (44 lbs).



#### Settling time

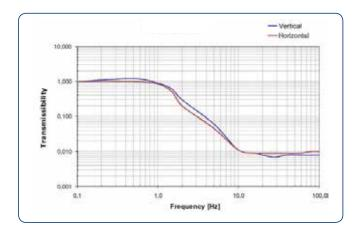
Settling time of a AV120 system (green) compared to a conventional air-damped vibration isolation system (blue), made by one of the major manufacturers of optical tables and vibration isolated laboratory desks.



#### Performance specifications

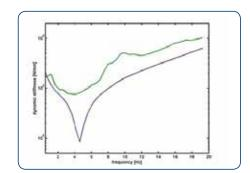
Isolation technology	Control technology based on piezoelectric type acceleration pickup, fast signal processing and electro-dynamic type force transducers
Force directions	Active compensation in all six degrees of freedom
Isolation performance	> 5 Hz = 25 dB (94.4%); >10 Hz = 40 dB (99.0%)
Active bandwidth	0.6 - 200 Hz*
Settling time	300 ms**
Max. correction forces	Vertical $\pm$ 8 N; Horizontal $\pm$ 4 N
Load capacity	0 - 120 kg (0 - 265 lbs)





## Dynamic stiffness

Dynamic isolator stiffness (green) of AV120 system compared to a commercially available passive air-damped isolation system (blue). Due to their higher dynamic stiffness, the AV120 system is less sensitive to direct forces affecting the isolation system.



Other specifications	5
Dimensions	500 × 400 × 90 mm
Weight	20 kg (44 lbs)
Table top material	Powder coated aluminium
Top plate surface flatness	$\pm$ 0.10 mm over complete surface
Max. compensation level	500 µm/s at 6 Hz and with a load of 60 kg (132 lbs)**
Repeatability of load adjustment	120 µm

\* Floating table top is supported by steel springs; low-pass characteristics of spring-mass combination dominates the dynamic behavior above 200 Hz.

\*\* The settling time and maximum compensation level depend on several conditions, such as payload, frequency, load distribution and height of the payload. For that reason this value should be considered as typical.

# Talyrond<sup>®</sup> R-170 Raceway

Accurate and reliable Talymin gauge

technology, delivering 6 nm resolution.

Manufactured to the highest standards to deliver world-leading throughput

TANOR

# **280 mm Column** Precision column.

#### Customised software

Easy to use X-sight touch screen software developed in collaboration with key bearings, automotive and precision engineering companies.

# Crutch angle setting aid

Talymin Gauge

Spindle protection system Adds another level of filtration, preventing poor air supplies from contaminating spindles with oil, water and debris.

Easy reset of stylus angle without re-calibrating.

#### Patented RapidCentre<sup>™</sup>

Avoid valuable cycle time being lost on manual part centring.

#### **Lifting and tethering points** For safety.

**Ergonomic system layout** Designed for seated operation. Higher-resolution cresting drive

Large diameter wheel drive including column deadstops.

### Radial error

Radial limit of error ±15 nm @ 6 rpm.

## Active Vibration Isolation AV120 – proven quality and

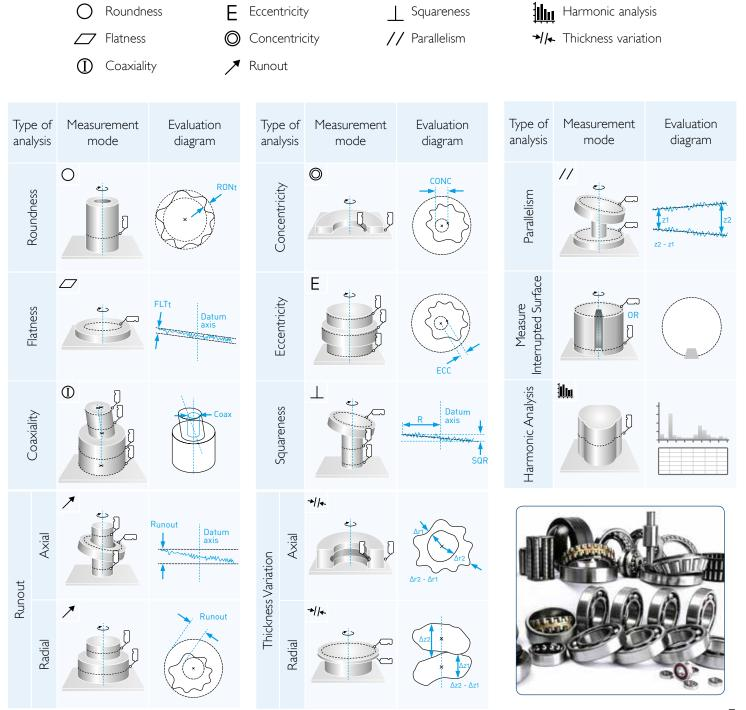
performance.

#### **Granite base & steel structure** Passive AV in base with optional wheels.



# In depth analysis

Whatever your industry or application if you need high speed roundness measurement we have it covered...



# Specification

Measuring capacity		Work table	
	35 mm (with fixture, 122-4918)	Diameter (Standard)	200 mm
Max. diameter	300 mm (without fixture)	Diameter (Accessory)	220 mm
Max. height	280 mm	Centering	±1.25 mm
M	16 kg (with standard fixture)	Levelling	30 arc minutes
Max. weight	20 kg (without fixture)	Height of neutral plane	51 mm*
Spindle		Filter	
Speed of rotation	15 rpm Max.	Туре	None, Gaussian, Robust Gaussian, 2 CR-PC, Fourier
Radial limit of error (departure from the LS circle)	± 15 nm @ 6 rpm (1-15 upr) ± 20 nm @ 6 rpm (1-50 upr)	Standard filter cut-offs	1–15 upr, 1–50 upr, 1–150 upr, 15–150 upr, 1–500 upr, 15–500 upr
Gauge		Special filters	User selectable & Bandpass
-	2		
Range	2 mm	Air source requirements	
Resolution	6 nm	Max. source pressure	8.1 bar (120 psi)
Environment		Min. source pressure	5.4 bar (80 psi)
Operating temperature	10°C to 35°C (50°F to 95°F)	Air consumption	0.037 cu.m / min (1.3 cfm)
Temperature gradient	< 2°C / hour (< 3.6°F / hour)	Operating pressure	4.1 bar (60 psi)
	30 % to 80 % relative humidity	Filtering	10 nm
Operating humidity	non-condensing	Moisture content – dewpoint	-15°C (5°F)
Storage humidity	10 % to 90 % relative humidity non-condensing	Electrical (alternating supply, single phase with earth, 3-wire)	
	1.0 m / sec maximum steady (39.4 in / sec)	Voltage	90V - 260V
Free air flow rate		Frequency	47 Hz to 63 Hz
		Consumption (Total system)	500 VA maximum
System features			
Roundness, flatness	Coaxiality, eccentricity	Weight (without fixtures)	
Concentricity, radial runout	Squareness	650 Kg	
Parallelism	Measure interrupted surfaces		-
Harmonic analysis**	Centering attachment (50 mm)	All accuracies and uncertainties are quoted at $20^{\circ}C \pm 1^{\circ}C$ (68°F ± 1.8°F).	
Thickness variation**	Advanced harmonics**	Due to continuing technical improvem	ents, laylor Hobson reserves the right

Above centering & levelling table (4 mm below fixture top). \*

Advanced harmonics\*\*

\*\* Optional.

Thickness variation\*\*

# Bearing components



Ball bearings

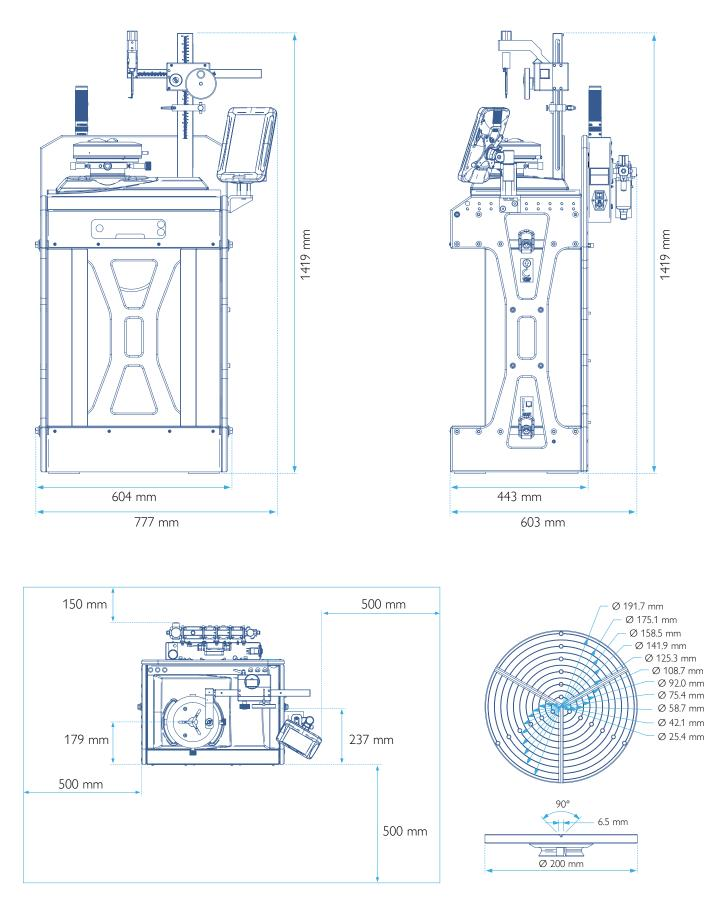


to change these specifications.

```
Balls
```

Needle and roller bearings

# Floor and table top plan



# Accessories

All the accessories you need to begin using Taylor Hobson roundness measuring systems are supplied as standard. However, for more demanding requirements or improved measurement throughput, we have a range of accessories which may be ordered separately.

## 1 Flick standard

For rapid calibration of the gauge head; alternative to the standard gauge calibration set. 20 µm (788 µ") range

code 112-2308\*

300 µm (0.012") range code 112-2233\*

## 2 Stylus arms

Ruby ball x 100 mm (3.94'').

1 mm (0.039in) diameter, code 112-3245

2 mm (0.078in) diameter, code 112-3244

4 mm (0.157in) diameter, code 112-3243

## Bar Stylus

A 100 mm (3.9 in) stylus for measuring small diameter components.

code 112-3489

## **3** Six jaw component chuck

A 6 jaw precision scroll chuck. Capacity - Inside diameter 20 mm - 95 mm (0.78 in - 3.74 in). Capacity - Outside diameter 2 mm - 32 mm (0.08 in - 1.26 in).

code 112-1859

# **4** Glass hemisphere

For checking total system performance; UKAS calibration certificate is optional.

Roundness < 0.02  $\mu$ m (0.8  $\mu$ ")

code 112-2324\*

## **5** Calibration set

For calibrating the gauge head. Comprises a circular glass flat and three gauge blocks (2.5 mm, 2.8 mm and 3 mm).

code 112-2889\*

# 6 Cresting pin

For checking the vertical and horizontal alignment of the gauge head.

code 112-4313

# Precision collet chuck – removable

Three ball type location.

### code 112-4313

Note: Collet required - see below.

- 112/3554-1.0 1 mm collet
- 112/3554-1.5 1.5 mm collet
- 112/3554-2.0 2 mm collet
- 112/3554-2.5 2.5 mm collet
- 112/3554-3.0 3 mm collet
- 112/3554-3.5 3.5 mm collet
- 112/3554-4.0 4 mm collet
- 112/3554-4.5 4.5 mm collet
- 112/3554-5.0 5 mm collet
- 112/3554-5.5 5.5 mm collet
- 112/3554-6.0 6 mm collet
- 112/3554-6.5 6.5 mm collet
- 112/3554-7.0 7 mm collet
- 112/3554-7.5 7.5 mm collet
- 112/3554-8.0 8 mm collet

## 8 RapidCentre<sup>™</sup>

For repeatable centering of small components. Standard range available, please contact Taylor Hobson for a customised solution.

#### Kinematic dowel support set

For stable workpiece mounting. code 112-1861

# Customised solutions for special applications

Our strategy for success is simple, instead of just selling products, we provide solutions. If our standard instruments and accessories do not satisfy your needs, we can customise a solution to match your application.

















\* Add UC to code for UKAS calibration. Specifications are subject to change without notice.

# Surtronic<sup>®</sup> product range

**Surtronic<sup>®</sup> Duo** measures surface roughness at the touch of a button and shows the result on a large colour LCD screen. Cycle time is 5 seconds and the result is saved until another measurement is taken.

- Ready to use out of the box
- Battery life more than 10,000 measurements

Parameters	Range	Resolution
Ra:	40 µm (1600 µin)	0.01 µm (0.4 µin)
Rz, Rv, Rp, Rt:	199 μm (7800 μin)	0.1 um (4 µin)



**Surtronic<sup>®</sup> S-100 Series** Portable roughness testers robust enough for the shop floor and flexible enough for any inspection room.

- Unique stylus lift for total flexibility
- Long traverse length & extended pick-up reach
- Powerful PC software included

Inductive pick up

Gauge range / resolution	400 μm (0.012 in) / 0.01 μm (0.4 μin)
Accuracy (5 µm diamond tip)	1% of reading + LSD $\mu m$



**Intra Touch / Intra Contour** are a range of precision shop floor solutions for surface finish and contour measurement.

- 50 mm (1.97 in) traverse with straightness datum
- Automatic calibration over a sphere ensures that radius and form measurements are correct

Features	
Gauge range	Max. 32 mm
Gauge resolution	Max. 0.8 nm



**Surtronic**<sup>®</sup> **R-100 Series** robust enough for the shop floor but accurate for any inspection area, giving a flexible solution for all roundness and form measurements. Improved feature set includes advanced harmonic analysis and higher gauge resolution.

- Robust, fast and easy-to-use
- Includes RapidCentre<sup>™</sup>\*
- Throughput 3 parts / minute including set-up

Features	
Gauge resolution	6 nm (0.24 µin)
Spindle accuracy	±25 nm (0.98 μin)

Centering attachment is supplied as standard with 120/125 models, or available to purchase as an accessory on other models.





# The Metrology Experts

Established in 1886, Taylor Hobson is the world leader in surface and form metrology and developed the first roundness and surface finish measuring instruments.

#### www.taylor-hobson.com

#### Centre of Excellence department

Email: taylor-hobson.cofe@ametek.com Tel: +44 (0) 116 276 3779

- Inspection services measurement of your production parts by skilled technicians using industry leading instruments in accord with ISO standards.
- Metrology training practical, hands-on training courses for roundness and surface finish conducted by experienced metrologists.
- Operator training on-site instruction will lead to greater proficiency and higher productivity.
- UKAS calibration and testing certification for artifacts or instruments in our laboratory or at customer's site.

© Taylor Hobson Ltd. 2018

#### Sales department

Email: taylor-hobson.sales@ametek.com +44 (0) 116 276 3771 Tel·

- Design engineering special purpose, dedicated metrology systems for demanding applications.
- Precision manufacturing contract machining services for high precision applications and industries.

#### Service department

Email: taylor-hobson.service@ametek.com +44 (0) 116 246 2900 Tel:

• Preventative maintenance - protect your metrology investment with an AMECare support agreement.



#### Taylor Hobson UK

(Global Headquarters) PO Box 36, 2 New Star Road Leicester, LE4 91O, England

Tel: +44 (0)116 276 3771 taylor-hobson.sales@ametek.com



#### **Taylor Hobson France**

Rond Point de l'Epine Champs Batiment D, 78990 Elancourt, France Tel: +33 130 68 89 30 taylor-hobson.france@ametek.com

#### Taylor Hobson Germany

Rudolf-Diesel-Straße 16, D-64331 Weiterstadt, Germany Tel: +49 6150 543 0 taylor-hobson.germany@ametek.com

#### Taylor Hobson Italy

Via De Barzi, 20087 Robecco sul Naviglio, Milan, Italy Tel: +39 02 946 93401 taylor-hobson.italy@ametek.com

#### Taylor Hobson India

Divyasree NR Enclave, 4th Floor, Block A, Plot No. 1, EPIP Industrial Area, Whitefield, Bengaluru - 560066, India Tel: +91 80 6782 3346 taylor-hobson.india@ametek.com

#### Taylor Hobson China

taylor-hobson-china.sales@ametek.com Shanghai Office

Part A1, A4. 2nd Floor, Building No. 1, No. 526 Fute 3rd Road East, Pilot Free Trade Zone, Shanghai, 200131, China Tel: +86 21 5868 5111-110

#### Beijing Office

Western Section, 2nd Floor, Jing Dong Fang Building (B10), No. 10, Jiu Xian Qiao Road, Chaoyang District, Beijing, 100015, China Tel: +86 10 8526 2111

#### Chengdu Office

Unit 9-10,10th Floor 9/F, Hi-tech Incubation Park, No.26 West Jinyue Road, Chengdu. 610041, China Tel: +86 28 8675 8111

#### Guangzhou Office

Room 810 Dongbao Plaza, No.767 East Dongfeng Road, Guangzhou, 510600, China Tel: +86 20 8363 4768



#### Taylor Hobson Japan

3F Shiba NBF Tower, 1-1-30, Shiba Daimon Minato-ku, Tokyo 105-0012, Japan Tel: +81 34400 2400 taylor-hobson.japan@ametek.com

#### Taylor Hobson Korea

#309, 3rd FL, Gyeonggi R&DB Center, 105, Gwanggyo-ro, Yeongtong-gu, Suwon-si, Gyeonggi-do, Korea, 16229 Tel: +82 31 888 5255 taylor-hobson.korea@ametek.com



#### Taylor Hobson Singapore

AMETEK Singapore, 10 Ang Mo Kio Street 65, No. 05-12 Techpoint, Singapore 569059 Tel: +65 6484 2388 Ext 120 taylor-hobson.singapore@ametek.com



#### Taylor Hobson Thailand

89/45, Moo 15, Enterprise Park, Bangna-Trad Road, Tambol Bangkaew, Amphur Bangplee, Samutprakarn Province 10540, Thailand Tel: +66.2.0127500 Ext 505

taylor-hobson.thailand@ametek.com

#### Taylor Hobson Taiwan

10F-5, No.120, Sec. 2, Gongdao Wu Rd., Hsinchu City 30072, Taiwan Tel: +886 3 575 0099 Ext 301 taylor-hobson.taiwan@ametek.com



#### Taylor Hobson Mexico

Acceso III No. 16 Nave 3 Parque Ind. Benito Juarez Queretaro, Qro. Mexico C.P. 76120 Tel: +52 442 426 4480 taylor-hobson.mexico@ametek.com



#### Taylor Hobson USA

27755 Diehl Road, Suite 300, Warrenville, II 60555, USA Tel: +1 630 621 3099 taylor-hobson.usa@ametek.com

## **AMETEK**°

1100 Cassatt Road, Berwyn, PA 19312, USA Email: info.corp@ametek.com Web: www.ametek.com